

A Practical Guide to the Journey of a Lifetime

Presented by:

Imam Tahir Anwar



# Hajj (The Fifth Pillar of Islam): A Legal Perspective

#### Qur'an:

- "And Hajj to the Ka'bah is a duty that mankind owes to Allah, for those who can afford the expenses".

  (Al Imran 3:97)
  - "And fulfill the Hajj and Umrah for the sake of Allah" (Baqarah 2:196)

"Indeed Safa and Marwa are from the signs of Allah. Thus, he who observes Hajj of the House, or Umrah, there is no harm upon him to go around them" (Baqarah -2:157)



# Hajj (The Fifth Pillar of Islam): A Legal Perspective

- Hadith:
- Islam is based on five fundamentals:
  - Testimony regarding the oneness of Allah, and the Finality of His Messenger Muhammad (Salutations and Peace be upon him).
  - Establishment of the five daily prayers
  - Fasting during Ramadan
  - Paying Zakat annually
  - Performance of Hajj
- Hadith: "Indeed Allah has obligated you to perform the pilgrimage (Hajj), hence you should perform it."



# Beware: Deception of the Devil

- Hadith: "If you intend to perform Hajj then hasten in doing so."
  - The Satan will never say: "Do not go for Hajj!" But he will say "How about NEXT YEAR?"



### **Preparing for Hajj**

Prepare for rituals and prepare our hearts.

Do not buy too many books on Hajj, you might overwhelm yourself.



#### **Books to Purchase**

- A good book to motivate our hearts and minds: **Virtues of Hajj**: by Shaykh Zakariyyah Kandhalwi
- A good reference book:
   Teacher of the Hajj Pilgrims: by Mufti Saeed Ahmed
- Some good portable references:
   Hajj, Umrah, Ziyaarah: by Abdullah ibn A. Rahman How to Perform...sets: by Shaykh Saleem Dhorat Performing Hajj CD & DVD: by Imam Tahir Anwar Prayers for Forgiveness Salaat and Salaam Reflections of Pearls Hajj & Umrah Maps



# Hajj Pilgrims are the guests of the Most Merciful

For this reason we should never speak ill of the sacred cities nor of its inhabitants. Instead, we should always speak well of these lands and keep its peoples in our highest esteems. We should overlook their petty offences. This is because all of us want to go to the sacred shrines in Makkah, and Madinah again and again throughout our lives, and a guest can only enter upon his/her Host when they are invited to do so. And if matters get tense, we should always remind ourselves of the merciful and hospitable nature of Allah (SWT).

"For we are but guests, and our host is the Host, and how marvelous is His Hospitality."



#### **Purification of Intentions**

- We must purify intentions and dedicate them solely for the pleasure of Allah (SWT).
- Hadith: "As the day of Judgment approaches, there will come a time when those who are well to do, will go to the House of Allah for a vacation, those who are of the "middle class" will go with the purpose of finding a prospective market for their trade, the poor will go for begging, and the educated scholars of religion will go to gain the praise of the masses."
- 50 Hajj



### **Spiritual Provisions**

- Repent to Allah in a true, sincere, and genuine manner firmly believing not to transgress His limits ever again afterward.
- Make amends in all severed ties of kinship, regardless of whose shoulder is worthy to carry the burden of the blame.



### **Material Provisions**

- As for luggage, it should suffice to say that one can buy all sorts of accessories in the markets of Makkah and Madinah.
- In spite of this, if one wishes to "play it safe" it is recommended that one pack extremely light.
- The last thing you need is a suitcase that you will carry around during Hajj.



# Spiritual Provisions and Material Provisions, cont.

Regardless of where one shops, the following accessories are recommended for all pilgrims.

- Sleeping bag
- A warm and durable bedsheet
- Zip lock bag for stones
- A small flashlight
- Two sets of Ihram
- Towel
- 7 bead tasbeeh
- 1 Small cloth bag (with shoulder strap)
- Medication

- Slippers
- Pouch (Fanny Pack)
- Casio Watch
- Sunglasses/Extra Glasses
- Cotton shirts and cargo pants (with pockets on the sides
- Sweater/Jacket
- Tissues
- Mobile Phone



### The day of departure

- Hadith: "The best day to depart (on a journey) is Monday or Wednesday"
- Offer 2-rak'ah Salat before you leave.
- Afterwards, supplicate to Allah and include in it the journey you are about to undertake, the affairs of Hajj, the family that will accompany you and the family that will stay behind. Take Allah as your companion and the caretaker of your affairs.



## Meeqat (Boundary)

- Thul Hulaifa/Bir Ali: approx. 6 miles from Madinah (along the Madinah-Makkah Rd.)
- Juhfa: 100 miles to the west of Makkah. (For people coming from Syria/N. Africa)
- Thatu 'Irq: 50 miles north of Makkah. (For people coming from Iraq)
- Yalamlam: 30 miles south east of Makkah (for people coming from Yemen)



### First Stop: Makkah Or Madinah

#### Makkah

- Acquiring the "State of Ihram" before arrival at Jeddah is imperative.
- To do this, 2 hours before arrival at Jeddah is just about the last time.
- Do not expect to put on the Ihram garments onboard the airplane
- Do so at home, the hotel, or the airport
- Do not put the Ihram garments in the suitcase

#### Madinah

- Pilgrims going to Medina first do not require to be in the "state of ihram"
- Keep your tongues busy with salutations upon the Prophet (SAW)
- In addition to fulfilling obligations, try to act on all the Sunnahs.



### Hajj: Qiraan

Qiraan (To join among the two):

The pilgrim enters Makkah anytime after Ramadhan and performs Umrah. After concluding with the Tawaaf and Sa'ee that comprise his Umrah, one will NOT CUT/TRIM hair thus remaining in the "State of Ihram" until one embarks on the rituals of Hajj.

 Sacrifice in this kind of Hajj is Wajib. This kind of Hajj is highest in status



### Hajj: Tamattu'

Tamattu' (Benefit):

The pilgrim enters Makkah with the intention to perform Umrah, does Umrah and comes out of the "State of Ihram" by shaving the head or trimming. On the 7th of Dhil Hijja, the pilgrim re-enters the "State of Ihram" this time with the intention of Hajj.

Sacrifice in this kind of Hajj is Wajib



## Hajj: Ifraad

Ifraad (On its own):

The pilgrim enters Makkah, performs Tawaaf Quduum and stays in Ihram until the Days of Hajj come upon him/her.

 Qurbani in this kind of Hajj is praiseworthy. This kind of Hajj is the lowest in status.



#### On Ihram

- When one intends to prepare for entering the state of Ihram, he/she should clean off the unwanted hairs, clip the nails, satisfy oneself of intercourse, and then perform a legal-bath. (Ghusl)
- For sisters, their regular garments will suffice as their garments of Ihram, but their garment must not touch their face.
- Brothers will put on a pair of white towels, without any socks, caps (topi), or undergarments.
- For brothers, the footwear should be selected such that the upper surface bones of the feet remain exposed
- Glasses, watches, and hearing aids are permissible.



### More on Ihram

- Purify if necessary, and perform 2-rak'ah salaat. Brothers will cover their heads with one end of their upper towels this one time only.
- Recite Sura Kafiroon in first Rak'ah and Sura Ikhlaas in the second Rak'ah.
- Make a sincere supplication.
- Do not say Labbayk yet. You are not in the "State of Ihram" until you say Labbayk.
- When you are onboard the flight, and the flight takes off, you should then say the Talbiyah (Labbayk...) and say "O Allah I desire to perform Hajj, so make it easy on me and accept it from me."



# Ihram Garments v/s State of Ihram

- A pilgrim does <u>NOT</u> enter the "State of Ihram" by putting on the required garments. Neither does he get into the said state by offering the two unit pre-Ihram salaat where he/she reads Sura Kafiroon and Sura Ikhlaas.
- A pilgrim DOES enter the "State of Ihram" by making the intention and pronouncing the Labbayk formula.
- At this time, the pilgrim should also recite the third Kalima-Subhan Allahi wal hamdu ...
- Brothers will say "Labbayk...." in an audible fashion and sisters will do so silently.
- Please do not scream, and to do this in a group fashion is against the Sunnah.



# More on Ihram: The stitch-factor

- "It is forbidden (*Haraam*) for a Muslim to reveal his nakedness (*Awrah*).
- Brothers may stitch through the middle of their lower garment if they fear exposing their privacy. This is, however, against the predominant (*Khilaf al Ulaa*)
- Using a belt is not a problem. Knots and pins also against the predominant standards.



#### On the Haraam of Ihram

The following actions, while permissible otherwise become impermissible by entering the state of Ihram:

- To even hint towards intercourse with ones spouse
- To fight/quarrel, etc.
- To strike flies, insects, etc.
- To chop down trees
- To trim hair or clip nails

- To perfume yourself
  - One <u>cannot</u> use the refreshing towels on the airplane



### Praying Salaat on the airplane

Mufti Taqi Uthmani:

One should pray the Salaat at its time on the airplane, and once again after landing, with the intention of Qadaa' (Make up)



### **Provisions for Jeddah Airport**

- Pack some light snacks for the wait at the Hajj Terminal in Jeddah. (Energy Bars)
- More importantly, pack a LOT of PATIENCE
- Give the staff a break: they are under-trained, under-paid, over-worked, simple human beings.
- Think of the trials at the airport as retribution for our sins.
- DO NOT MISS ANY SALAAT



### **Arrival at Makkah Mukarramah**

- Check in
- Entrance into the Haram:
  - a) Du'a
  - b) Look down
  - c) Sight the Ka'bah
  - d) Recite Takbeer
  - e) Supplicate, as all supplications are accepted



# What du'a should one make at the first sight of the Ka'baa?

 The Great Imam, Imam Abu Haneefah (RA) has said, that one should supplicate:

"Oh Allah! Whatever dua I make after this dua, please accept it from me."



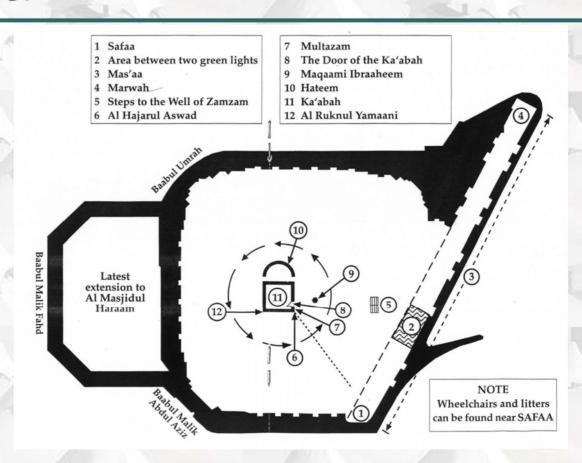
### **Some Important Landmarks**

- Hajr Aswad (The Black Stone)
  - A shiny Black Stone that is embedded in one of the corners of The Ka'baa, in oval shaped casing made of silver.
  - This will mark the beginning and end of each circuit around the Ka'baa.
  - All the minarets of the Grand-Mosque are built in pairs except the one that is in line with this Stone.
  - You will see green lights on the arched wall on the inner walls of the Grand-Mosque.




- Hateem
  - This is the semicircular five feet high wall that is adjacent to one of the walls of the Ka'baa
  - The area inside this wall is considered to be part of the Ka'baa, and salaat offered here is considered to be salaat offered inside the Ka'baa
  - For this reason, the custodians of the Grand-Mosque evacuate this area before every Fardh congregation because the Imam stands outside the Ka'baa
- Rukn Yamaani (The Right-hand-side cornerstone)
  - This is the corner that is to the right of the corner housing the Black Stone (As the Black Stone faces you)
  - The covering of the Ka'baa is slightly lifted at this corner

























#### Raml and Idhtiba'

- Raml and Idhtiba' are two acts that the Prophet (SAW) instated in order to display the strength of the Muslims. They are to be done in every Tawaaf that is followed by a Sa'ee by brothers only
- Raml (to walk like a brave warrior)
  - To walk shoulders high, somewhat like jogging (without harming any of the fellow devotees)
  - This act is to be done in the first three out of seven circuits
- Idhtiba' (To expose the right shoulder by taking the upper Ihram garment from under the armpit)
  - This act is to be done in all seven out of seven circuits



### Beginning the Tawaaf

- Approach the beginning mark (Hajr Aswad) to start your Tawaaf.
- Raise the hands to the earlobes and say "Bismillahi, Allahu Akbar". Then leave the hands to the side. (With this act you have entered the ritual of Tawaaf. This is analogous to the Takbeer Tahreema of Salaat.)
- Since you are in the state of worship, talking, etc. should be refrained from. (One cannot answer mobile phones)
- Then take hands out with palms facing the stone and recite "Bismillahi Allahu Akbar" and kiss your hands. Do this at the beginning of each circuit and then at the end of the last circuit
- Beware of harming any fellow Muslims during Tawaaf, for it is prohibited to do so.



### **During Tawaaf**

- A pilgrim may supplicate in any language he/she may be eloquent in. It is praiseworthy to pray for ones forgiveness, recite the third Kalima, and send salutations upon the Messenger (SAW).
- It is praiseworthy to recite "Rabbana Aatina..." between Rukn Yamaani and Hajr Aswad.
- When at Rukn Yamaani, if possible, place right hand or both hands ON IT. If it is not reachable, then DO NOT signal towards it or wave. Just walk by.



## After Tawaaf, Before Sa'ee

- After completing seven circuits, find a place in the Grand Mosque to perform 2 Rak'ah Salaat. This can be any place in the whole mosque. It is a Sunnah to pray behind the Post of Ibrahim (Maqam e Ibrahim), but please do not even try to do this adjacent to the actual post for you will not succeed.
- Here, perform 2-rak'ah salaat. This is necessary except when the time is disliked. If time is disliked, then delay this prayer until after the time is permissible again.
- Supplicate to you Creator for He is sure to respond.
- It is Wajib to pray anywhere inside the Grand Mosque



# After Tawaaf, Before Sa'ee, cont.

#### Now you have two choices:

- Go to the Multazam (the stretch between the door of the Ka'baa and the Black stone). If you choose to do so, you should stick to the threshold and beg to your lord for His forgiveness and ask what you may please. At this point, since you are in Ihraam, do not kiss or touch the Multazam, since it is literally washed in perfume everyday.
- Drink th water of Zam-Zam: You can skip the Multazam and drink the blessed water of Zam Zam from the coolers. Do drink it, and drink lots of it, for it is a blessing of the Most Merciful. After drinking from it, read this dua:

"Allahumma inna nas-aluka ilman naafi'ah, wa rizqan wasi'ah, wa shifaa'am min kulli daa'."



#### Sa'ee

- Approach Mount Safa. You need not climb it all the way to the top, just be on it such that you can face the Ka'baa and by turning you can face Mount Marwa.
- Begin by saying "Bismillahi Allahu Akbar" Facing the Ka'baa.
   No need to raise hands. Do make dua.
- Descend and proceed towards Marwa.
- The two green lights in the middle mark the area that Hajrah (RA) covered at a light jogging pace. The Messenger of Allah (SAW) did this too, hence it is *sunnah* for the men to cover this distance at a fast pace.
- It is not permissible for sisters to jog in presence of strangers, hence they will cover this stretch at a normal walking pace.



### Sa'ee, cont.

- On mount Marwa, do as you did at Safa by turning to Ka'baa and making dua.
- Repeat this for all seven walks.
- From Safa to Marwa is one, and from Marwa to Safa is two, and so on. Hence, you will finish at Marwa.



## **Ending Umrah**

- Perform Halq (Shaving of all hair on the head for brothers). This is the preferred act for all brothers, as per the recommendation of the Prophet (SAW).
- If you wish to make Qasr (shorten your hair) at least one inch of each hair of the head needs to be cut. So, if your hair is shorter than one inch, then you must perform Halq, regardless of the length of their hair.
- Sisters will trim off an inch of hair from the end. They
  cannot cut their own hair, since they are still in the
  state of Ihraam.
- With this the Umrah has been concluded and the pilgrim has come out of the State of Ihram.



# On Maximizing your stay in Makkah

- Makkah is sacred, and that is to say the least of it. One should make every effort to maximize his/her stay in this Blessed city to the fullest potential.
- One Salaat inside the Grand Mosque gains the devotee the credits of 100,000 salaat in any other Mosque.
- Make use of the well-constructed and well-placed clock towers that tell you the time for each Adhan. Try to be inside the Haram well before the time for the Adhan. The congregational Salaat begins anywhere between 10 to 20 minutes after the Adhan.



## Worship in Makkah

- Try to complete at least one recitation of the Noble Quran in the Haram of Makkah and at least one in the Haram of Madinah.
- Pay your respects at Jannat al Ma'laa; this is the Major graveyard in Makkah
- Pray some Salaat inside the Hateem, and make lots of supplication.
- Make as many Tawaaf as possible. This is the best form of worship there.



# Three Obligations of Hajj

- Among the three obligations of Hajj are:
- State of Ihram
- Stay at Arafah on the 9th of Dhil Hijjah from afternoon to after-sunset
- Tawaaf al Ifaadah

#### 1. IHRAM

- Clean Yourself (Ghusl)
- Wear Ihram
- Make Intention for Umrah
- Recite Talbevah
- Avoid forbidden acts of Ihram

#### 2. UMRAH

- Make Tawaf around the Ka'hah
- Pray 2 Rak'ah behind Magam Ibrahim
- Make Sa'i between Safa and Marwah
- Shave hair and remove Ihram

#### 3. Going to Mina Morning, the 8th

- Put on Ihram again
- Make intention for Haii
- Remain in Mina during the Tarwiah day (8th day of Thul-Hijah) and perform 5 prayers starting from the Dhuhr prayer and ending with the Fair Prayer on the Day of Arafah

#### 4. Going to Arafat Morning, the 9th

- Leave for Arafat on the morning of the 9th Thul-Hijiah and stav until sunset
- Stay in any part of Arafat
- Glorify Allah, repeat supplication, repent to Allah and ask for forgiveness
- Pray Dhuhr and Asr

#### 9. Farewell Tawaf

- Go to Makkah and make a farewell Tawaf.
- Perform 2 Rak'ah of Tawaf

MUZDALIFAH

ARAFAT

#### 8. Return to Mina the 10th, 11th, 12th, 13th

- Spend the Tashreeq days in Mina
- After Dhuhr of each day, stone the 3 Jamarat, starting from the small and ending with Al-Agabah
- You may leave on the 12th after stoning the Jamarat if you wish

#### 7. Tawaf Al-Ifadah the 10th or after

- Make Tawaf Al-Ifadah
- Make Sa'i between Safa and Marwah
- After Tawaf Al-Ifadah, all restrictions are lifted

#### 6. Proceed to Mina Sunrise, the 10th

6

- Shortly before sunrise, leave Muzdalifah for Mina
- Go to Jamrat Al-Agabah and stone it with 7 pebbles
- Slaughter your sacrifice
- Shave your head
- Take off Ihram
- · All restrictions are lifted except intercourse

#### 5. Going to Muzdalifah After the Sunset, the 9th

- Leave for Muzdalifah soon after the sunset of the 9th day of Thul-Hijjah
- Perform the Maghrib and the Isha prayers combined (Isha is shortened to 2 Rak'ah)
- Collect 70 pebbles
- Stay overnight and perform the Fajr prayer/



## Hajj: 7th of Dhil Hijjah

- Confirm the time of your scheduled departure to Mina on the 8<sup>th</sup> with your tour operator. It is Sunnah to leave after Sunrise on the 8<sup>th</sup>.
- After Isha (that falls between the 7<sup>th</sup> and 8<sup>th</sup> days of Dhil Hijjah) conclude any last-minute preparations.
- Then put on the Ihram garments and proceed to the Grand Mosque.
- In the Haram, perform two rak'ah and read the Labbayk. You are now a Muhrim.
- It is better (afdhal) to do this inside the Haram, however it is permissible to do so anywhere else.
- Pack extremely light, for you will haul whatever you take throughout your Hajj.



# On the Sa'ee of Tawaaf al Ifaadah

- Tawaaf al Ifaadah (al Ziyarah) has a Sa'ee to be performed with it.
- This Sa'ee may be performed on the night between the 7<sup>th</sup> and 8<sup>th</sup> after the pilgrim has re-entered the "state of Ihram", so that he/she does not have to do it afterward with the Tawaaf al Ifaadah.
- Since a Sa'ee requires a Tawaaf to be performed with it, the pilgrim will have to do a Tawaaf before this Sa'ee if he/she wishes to take this course of action.



# Hajj: 8th of Dhil Hijjah

- Pray Fajr inside Haram, and leave for Mina afterwards. It is praiseworthy to do so after the sun has risen.
- Arrive at Mina, and settle down.
- Here you will perform 5 salaat:
  - Dhuhr, Asr, Maghrib, Isha, and Fajr of the 9th
- To spend the night in Mina is Sunnah
- Try to restrict your diet to fruits, and light foods.



# Hajj: 9th of Dhil Hijjah

- After the Fajr of the 9<sup>th</sup>, proceed towards Arafaat. Staying there is one of the Fard acts of Hajj.
- Hadith: "Hajj is Arafah"
- To leave for Arafaat before sunrise is against the sunnah.
- Try to get there before the sun passes its meridian.



# Dhuhr and Asr at Arafaat: What does it all mean?

- There is a Mosque at Arafaat called Masjid Namira. When the sun has passed its meridian the appointed Imam will mount the pulpit and deliver two consecutive sermons. After that the Adhan for Dhuhr will be called, the Iqamah will be made, and Dhuhr will be prayed. Immediately afterward a second Iqamah will be made marking the beginning of the time for Asr for those on whom the conditions meet. Then Asr will be prayed.
- Conditions: Dhuhr and Asr may be done together (Jam') under the following condtions:
  - The King is leading the Prayer, or
  - The Imam is deputed by the King.

The Imam deputed by the King will lead the main congregation at Masjid Namirah, and it is very difficult to go there, hence one will perform Dhuhr and Asr at their respective times.

If one is a Traveler (Musafir), then one will shorten his/her Salaat.



## Stay at Arafaat

- To spend even a little time at Arafaat is obligatory.
- Stay engaged in worship throughout your stay at Arafaat.
- To remain at Arafaat until after the sun has set is Wajib.
- To spend this stay in a standing position is praiseworthy.
- The Messenger of Allah (SAW) stood in the scorching heat of the Arabian summer and kept himself engaged in Dhikr, Dua'a, and Glorification of his Lord.



## **Worship at Arafaat**

- It is narrated in sound traditions that the pilgrim should recite at this point:
  - 4<sup>th</sup> Kalima (La ilaha illal lahu, wahdahu...) X 100
  - Sura Ikhlaas (Qul huwal Lahul ahad) X 100
  - Durood Sharif (Salaat alaa Rasuul) X 100

Allah (SWT) will announce to His angels, "My slave has glorified me, I have forgiven what he has sinned, and I have granted what he has asked of me."

Please mention me and those in this service in your du'as.



# Hajj: Sunset on the 9<sup>th</sup> of Dhil Hijjah

- After staying at Arafaat past the sunset, you will begin your approach towards Muzdalifah.
- Do not offer your Maghrib at Arafaat, and do not offer it on the way. You will offer your Maghrib and Isha combined, once you reach Muzdalifah.



## Hajj: Arrival At Muzdalifah

- The first thing to do upon your arrival in Muzdalifah is to offer Maghrib and Isha combined. The time to do this stays until the Adhan of Fajr.
- Pray Maghrib (3 rak'ah) followed by Isha (2 for travelers andh 4 for stationed) - Then pray 2 rak'ah Sunnah for Maghrib, then 2 for Isha, and then 3 rak'ah Witr.
- Second, you should get your pebbles.
- To get pebbles in Muzdalifah is a Sunnah.
- You will stay in Muzdalifah until sunrise. Stay here from True Dawn to Sunrise is Sunna-Muakkadah; however a few moments of stay in this window is wajib. Hence, one should not leave earlier, like many do after midnight.



## **Collecting Pebbles**

- Collect almost 100 pebbles (70 by actual count and 30 for missed shots).
- Pebbles should be the size of garbanzo beans.
- Count:
  - 7 (Major Pillar, Jamaratul Aqabah on the 10<sup>th</sup>) = 7
  - 7 x 3 (Each pillar on  $11^{th}$ ,  $12^{th}$ , and  $13^{th}$ ) x3 = 63

\_\_\_\_\_

Total real count

= 70

- \* Keep a few extra for missed shots
- Stay in a constant state of worship till sunrise.
- You will pray Fajr here, before sunrise of course, and after the sun has risen you will proceed towards Mina.



# Hajj: 10<sup>th</sup> of Dhil Hijjah The first day of Tashreeq

- Arrive at Mina, This is also the day of Eid-ul-Adha. You need not perform the Eid Prayers.
- You will be doing many things today:
  - 1 Pelting
  - 2. Animal Sacrifice
  - 3. Shaving of Head
- Notice that the acronym PASS suits the order.
- According to the Hanafi School of Thought, to do the above acts in sequence is Wajib.



### **Act of Rami**

- Rami: The act of throwing. This is the ritual of throwing pebbles at the spots marked by lage walls in Mina. This will be done on the 10<sup>th</sup>, 11<sup>th</sup>, and the 12th
- If you spend the night of the 12<sup>th</sup> in Mina, you will stay and do Rami on the 13<sup>th</sup> also.
- On the first day (10<sup>th),</sup> you will only do the Rami of the Major Pillar, and throw only 7 pebbles.
- The Major Pillar is the last one, and closest to Makkah. If approaching the Jamaraat from Mina (and this is the only way possible), you will skip the first two pillars and go to the last one in that general direction. This is the Major Pillar or Jamarat ul Aqabah



#### Time of Rami on the 10th

- It is <u>Disliked</u> by the law to do Rami from true dawn to sunrise.
- It is <u>Praiseworthy</u> to do Rami from sunrise to the time when the sun passes its meridian.
- It is <u>Neutrally Permissible</u> by the law to do Rami from the time when the sun passes its meridian to the time for Maghrib prayer (sunset).
- It is <u>Disliked (but allowed)</u> by the law to do Rami from the time for Maghrib prayer to true dawn.



# **Golden Rule**

During the Days of Rami, the night follows the day.



### On the method of Rami

- Place the pebbles between your index finger and your thumb, your arm being high enough that your armpits are visible
- While throwing, say the following words:
  - "Bismillahi Allahu Akbar"
    - In the name of Allah, Allah is Greatest
  - "Raghman Lish Shaytaan"
    - As destruction of the Shaytan.
  - "Wa riddar Rahman"
    - And for the pleasure of the Most Merciful.
  - "Allahummaj 'alhu Hajjan Mabrouran Wa Sa'yan Mashkuran Wa Zanbam Maghfooran Wa Tijaratan lun Taboor."
    - O Allah make this an accepted Hajj, and appreciated effort, and a means for the forgiveness of sins and a worthwhile trade.
  - OR just say "Bismillahi Allahu Akbar"
  - These words are found in sound Hadiths



### More on the method of Rami

- The real aim is not to hit the pillar or the wall, rather it is to cause the pebble to make it inside the circle.
- All pebbles must be thrown each on their own. If more than one pebble is thrown in one shot, it will be counted as one pebble.
- The recitation of Labbayk ceases with the pelting on the 10<sup>th</sup>
- Hit each Jamar, move aside, and then supplicate to Allah (SWT). - For every pelting after which you move to pelt another, there is du'a afterwards. So there is no dua after pelting Jamaratul Aqabah.



# Deputing a legal representative (Wakeel) for Rami

- Given "special" circumstances, the act of Rami may be handed over to another pilgrim to be done on your behalf.
- Special circumstances mean that the pilgrim himself/herself is physically immobile or extremely sick.
- One of the proofs of this sickness in the fact that he/she is unable to offer salaat in a standing position.
- If the pilgrim has access to a wheelchair, thereby gaining his/her mobility then he/she is no longer considered an immobile.
- If the conditions of immobility apply, then the pilgrim will depute a responsible person of sound character to perform the Rami on his/her behalf. This person will now act as his/her wakeel.
- NOTE: Fear of being trampled, or being scared, are not valid excuses for deputing a Wakeel.



# Hajj: 10<sup>th</sup> of Dhil Hijjah Animal Sacrifice/Haircut

Pilgrims have to perform 2 different animal sacrifices, each for a different reason

- The usual Udhhiyya. The reason for this is the person's being from those who can afford to do so.
- The one for Thanksgiving (Damm al Shukr) at the conclusion of Hajj.

The animal sacrifice of Eid-ul-Adha has no relationship with Hajj, so it can be done on 10<sup>th</sup>, 11<sup>th</sup>, or 12<sup>th</sup>. Also, it can be done anywhere in the world.

The Damm al Shukr is the sacrifice for Hajj and needs to occur right after the pelting on 10<sup>th</sup> and needs to occur in Makkah.

After this, the pilgrim will shave his head and hence come out of Ihram relaxing all conditions except spousal relationships.



#### Concession

- Due to the difficulty in following the order (PASS) because of the number of people there, some Hanafi Ulama' have given the concession to not do it in order, and do these actions in any order possible.
- At places, people will sell vouchers for SR300 guaranteeing animal sacrifice.
- Before, this was of no benefit to us, in fact it is harmful because we need our animal sacrifice to fall between Pelting on the 10<sup>th</sup> and Shaving. One can now purchase these, and your obligation will be fulfilled.
- Just a note: Although the vouchers guarantee a time frame, it is not possible for them to do it in such a time frame.



#### On Tawaaf al Ifaadah

- Also known as Tawaaf al Ziyarah, this Tawaaf is Fardh in Hajj.
- It is better (Afdhal) to do this Tawaaf on the 10<sup>th.</sup>
- It can be done before, after or between Rami, Nahr, and/or Halq
- This Tawaaf can be done until the sunset of the 12<sup>th</sup>, if any later than that then it is Disliked by the law with an essence of impermissibility (Makrooh Tahreem), and a Damm will become Wajib.
- However, the Hajj remains undone without the Tawaaf, and the pilgrim remains in a sacred state until the Tawaaf is successfully performed.



# On the Sa'ee of Tawaaf al Ifaadah

- If you had done the Sa'ee before, as advised, then so be it.
- If not, then do Sa'ee after Tawaaf al Ifaadah.
- Note that you might/most likely be in regular clothes, so there will be no Idtibaa'. But there will be Raml in the first three circuits.
- Once Tawaaf al Ifaadah is concluded, all of the pilgrim's conditions of Ihraam are relaxed.



### Clarification for sisters

- If the sister is in her menstrual period, she may do all rites of Hajj except entering a Masjid, i.e. she cannot do Tawaaf Al Ifaadah
- So, whenever it is possible, she will purify herself and do her Tawaaf al Ifaadah.
- Sisters beware, if the Tawaaf al Ifaadah is left out, the Hajj is not only undone, you are still in the state of Ihraam. In this case you are not permissible for your husbands.
- You should take advice from your doctor and take some medication.



# Hajj: 11th, 12th, & 13th Dhil Hijjah

- It is Sunnah to spend the days (and nights) of pelting in Mina.
   These are the 11<sup>th</sup>, 12<sup>th</sup>, and 13<sup>th</sup>. For those who continued to stay after the sunset on the 12<sup>th</sup> have now made it compulsory upon themselves to stay on the 13<sup>th</sup>.
- On these days, you will pelt each of the Jamaraat seven times.
   Begin with the small one adjacent to Masjid Al-Khayf, then the middle one, and finally the biggest one closest to Makkah in that general direction.
- To do Umrah on the 13<sup>th</sup> is Disliked by the law with an essence of impermissibility (Makrooh Tahreem).
- As soon as you do Tawaaf al Ifaadah, you may perform Tawaaf ul Widaa'. However one must strive to make it the last ritualistic act performed. Nevertheless, it is correct even if more Tawaafs are done after it.



# Time for Rami: 11<sup>th</sup>, 12<sup>th</sup> and 13<sup>th</sup>

- The time for pelting is praiseworthy from when the sun passes its meridian to sunset, and disliked from sunset to true dawn on the next day.
- NOTE: Although the time is disliked, after sunset, it is still correct.



## Visiting Madinah Munawwarah

Salutations and peace of Allah be upon him, his noble family, his companions, and their followers

- Hadith: "Whoever visited my grave, my intercession became compulsory for him."
- Hadith: "Whoever visited me after my death, it will be as if he visited me while I was alive."
- Hadith: "Whoever performed Hajj and neglected to come and visit me, mistreated me."
- Hadith: "Whoever performed Hajj and then came to me, the performance of two accepted Hajjs will be entered in his account."
- Couplet: "Love with Muhammad (SAW) is the primary condition for the establishment of true religion; if this is faulty then all the rest is incomplete."



### **En route to Madinah**

- Read a lot of Salutations upon the Messenger (SAW)
- Read about the exemplary life of the Messenger of Allah (SAW)
- Do these, and other acts to instill the love of the Messenger(SAW), for we truly are indebted to his tireless efforts in face of unconceivable hardships just so that we may hear the message of:
  - "La ilaaha illallah, Muhammad Rasul Allah"
- Besides, it is the belief of the adherents to the Prophetic traditions and consensus—Ahl us sunnah wal jama'ah that He (SAW) is alive in his grave.



### On Salutations & Sunnah

- Each of our salutations are presented at the service of the Best of Creation.
- This is more of an incentive to read salutations upon Him (SAW).
- One should try to inculcate all the Sunna acts, regardless of how "unconventional" they might seem.
- These include the perfume ('itr), Tooth stick (Miswaak), Turban ('Amamah), etc.



### **On Salutations & Sunnah**

- Try to make our faces look like that of the Messenger (SAW), for the last thing we want is for him to turn away from us and we seek refuge in Allah from this as the anger of His Messenger is indeed His own.
- Remember that in the grave, all signs of being a Muslim will be removed with the absence of a cap and long shirt, but what will remain is the beard.
- And Allah is the final Judge, and it is not our duty but to share sincere advice.



## On arrival at Madinah

- Check in
- Shower
- Make it to the Haram It is praiseworthy to give charity on the way.
- Enter the Masjid with your right foot first, reciting the dua before doing so.



# **Greeting the Masjid**

- Offer two rak'ah with the intention of greeting the Masjid thereby. Do not do so if the time is impermissible or if the time of a congregation is fast approaching.
- If you join the congregation upon entering the Masjid, then this will serve as sufficient greetings to the Masjid.
- Offer two Rak'ah in thanksgiving to Allah for this opportunity. If you are in the white carpeted area then you thanks should be twofold—one for being in the Mosque of the Prophet, and one for being inside paradise.



### **Advice for sisters**

- Sisters have a separate praying area inside the masjid.
- They also have designated Salaam hours twice a day, everyday. (After Sunrise, and after Dhuhr)
- There should be no running, screaming, or wailing at any time.



# Salaam: Paying respects at the Tomb of the Messenger

- As you approach the Noble Quarters, you will see three netted windows or wire gates.
- There is nothing behind the ones on the sides.
- The middle one houses the Noble bodies of the Messenger of Allah (SAW), the commander of the believers Abu Bakr As-Siddique, and the commander of the believers Umar Al-Faruq—May Allah shower His peace upon them.
- The larger hole signifies that in line with the Messenger, the two adjacent to them are for his loyal companions Abu Bakr and Umar respectively.
- DO NOT look inside the holes, it is disrespect to do so.
   Imagine that He (SAW) is looking at us and that will help us to put on our best behavior.



## What to say?

- It is a good idea to read and memorize some good and soundly narrated salutations from well-reputed books.
- Once in front of the Messenger, please do not read off a book, nor recite like a parrot.
- Pay him your utmost sincere and true greetings, words like:
   As Salaatu was Salaamu alaika ya Rasul Allah...

### الصلاة والسلة والسلام والمستارة والسلفة

- Supplicate without raising your hands, DO NOT ASK HIM FOR ANYTHING.
- Convey the Greetings on behalf of your relatives, friends, and all those who had asked you to do so. There is no harm in mentioning them by name
- Please convey my Salaam to the Prophet (SAW).



# Prayers in Masjid Al Nabawi

- On Salaat offered at this Masjid carries the credits of 50,000 salaats.
- Hadith: "The one who offered 40 Salaats in my Masjid, he will be saved from hypocrisy."
- Try to offer some Nafl (supererogatory) at the different columns inside of the Garden of Jannah, and supplicate to Allah.



# **Greetings to the Commanders**of the Believers

- Then take a step to your right, this will bring you before the Commander of the believers Abu-Bakr As Siddique. Greet him by saying As Salaam Alaikum, addressing him as the commander of the faithful, pronounce his loyalty to the Messenger(SAW) and affirm it.
- Then take a step to your right, this will bring you before the Commander of the believers, Umar al Farooq. Greet Umar Al-Farooq by saying As Salaam Alaikum, addressing him as the commander of the faithful. Mention his loyalty to the Messenger(SAW) and affirm it.
- It is preferable to move back to your left and keep your final greetings as those said to the Messenger(SAW), but if this is not possible, don't do so. Keep in mind that causing harm to a fellow believer is Haraam.



## On Departure

- Visit Masjid Quba and Masjid Qiblatayn. The Prophet (peace be upon him) used to visit Masjid Quba on Saturdays and Caliph Umar followed in His noble footsteps.
- Keep going to say Salaam again and again.
- Read salutations in abundance.
- On departing, go for the final Salaam, and there should be the sorrow in your heart of separation.
- Try to instill some parting sorrow in your heart and beg Allah to bring you back again and again.



# Jazak Allah Khair!

This is the end of our presentation, and our final invocation is the glorification of the high praise of Allah, the Lord of the worlds, the Sustainer of the worlds

If you have any questions, please e-mail them to me at: imamtahir@yahoo.com

You will find this presentation by tomorrow at www.imamtahir.com